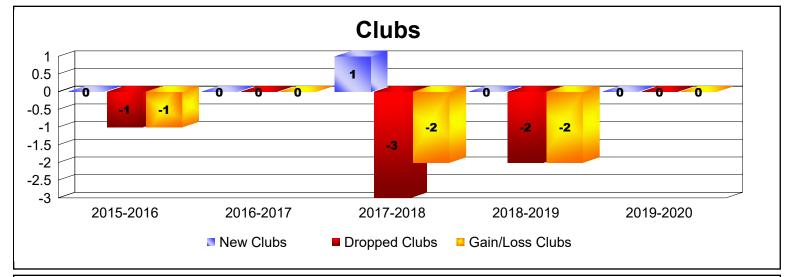
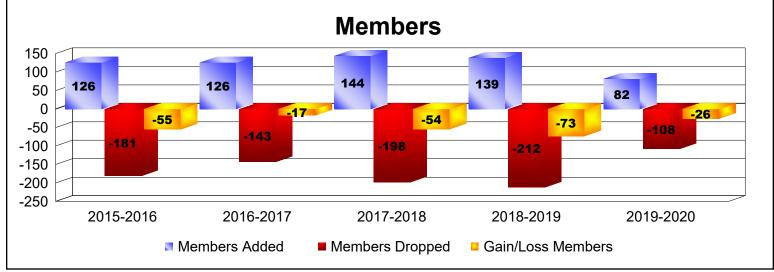
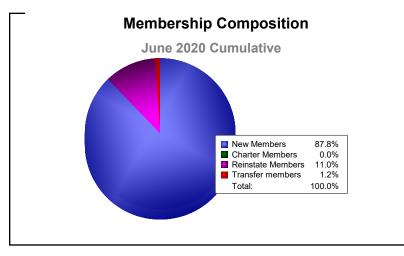
District 25 E

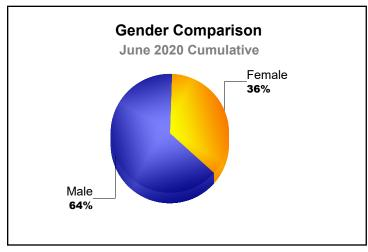
As of June 2020 Cumulative

Year	New Clubs	Dropped Clubs	Gain/ Loss Clubs	New Members	Charter Members	Reinstate Members	Transfer Members	Total Member Added	Total Members Dropped	Gain/ Loss Members
2015-2016	0	-1	-1	105	1	7	13	126	-181	-55
2016-2017	0	0	0	117	5	2	2	126	-143	-17
2017-2018	1	-3	-2	116	20	2	6	144	-198	-54
2018-2019	0	-2	-2	124	4	8	3	139	-212	-73
2019-2020	0	0	0	72	0	9	1	82	-108	-26
Average	0	-1	-1	107	6	6	5	123	-168	-45









MBR0065 Page 1 of 1 7/7/2020 3:43:18AM